
SOLUTIONS MANUAL



Chapter 2 Review of the Accounting Process

AACSB assurance of learning standards in accounting and business education require documentation of outcomes assessment. Although schools, departments, and faculty may approach assessment and its documentation differently, one approach is to provide specific questions on exams that become the basis for assessment. To aid faculty in this endeavor, we have labeled each question, exercise and problem in *Intermediate Accounting*, *5e* with the following AACSB learning skills:

Questions	AACSB Tags	Exercises	AACSB Tags
		(cont.)	
2-1	Reflective thinking	2-4	Analytic
2-2	Reflective thinking	2-5	Reflective thinking
2-3	Reflective thinking	2-6	Reflective thinking
2-4	Reflective thinking	2-7	Analytic
2-5	Reflective thinking	2-8	Analytic
2-6	Reflective thinking	2-9	Analytic
2-7	Reflective thinking	2-10	Analytic
2-8	Reflective thinking	2-11	Reflective thinking
2-9	Reflective thinking	2-12	Reflective thinking
2-10	Analytic	2-13	Reflective thinking
2-11	Reflective thinking	2-14	Analytic
2-12	Reflective thinking	2-15	Analytic
2-13	Reflective thinking	2-16	Analytic
2-14	Reflective thinking	2-17	Analytic
2-15	Reflective thinking	2-18	Analytic
2-16	Reflective thinking	2-19	Analytic
2-17	Reflective thinking	2-20	Reflective thinking
2-18	Reflective thinking	2-21	Analytic
2-19	Reflective thinking	CPA/CMA	·
2-20	Reflective thinking	2-1	Analytic
2-21	Reflective thinking	2-2	Analytic
Brief		2-3	Analytic
Exercises			
2-1	Analytic	2-4	Analytic
2-2	Analytic	2-5	Analytic
2-3	Analytic	Problems	
2-4	Analytic	2-1	Analytic
2-5	Analytic	2-2	Analytic
2-6	Analytic	2-3	Analytic
2-7	Analytic	2-4	Analytic
2-8	Analytic	2-5	Analytic
2-9	Reflective thinking	2-6	Analytic
2-10	Reflective thinking	2-7	Analytic
2-11	Analytic	2-8	Analytic
2-12	Analytic	2-9	Analytic
Exercises	-	2-10	Analytic
2-1	Analytic	2-11	Analytic
2-2	Analytic	2-12	Analytic
2-3	Analytic	2-13	Analytic
	-	© Th	ne McGraw-Hill Companies, Inc., 2009

QUESTIONS FOR REVIEW OF KEY TOPICS

Question 2-1

External events involve an exchange transaction between the company and a separate economic entity. For every external transaction, the company is receiving something in exchange for something else. Internal events do not involve an exchange transaction but do affect the financial position of the company. Examples of external events are the purchase of inventory, a sale to a customer, and the borrowing of cash from a bank. Examples of internal events include the recording of depreciation expense, the expiration of prepaid rent, and the accrual of salary expense.

Question 2-2

According to the accounting equation, there is equality between the total economic resources of an entity, its assets, and the claims to those resources, liabilities and equity. This implies that, since resources must always equal claims, the net effect of any transaction cannot affect one side of the accounting equation differently than the other side.

Question 2-3

The purpose of a journal is to capture, in chronological order, the dual effect of a transaction. A general ledger is a collection of storage areas called accounts. These accounts keep track of the increases and decreases in each element of financial position.

Question 2-4

Permanent accounts represent the financial position of a company - assets, liabilities and owners' equity - at a particular point in time. Temporary accounts represent the changes in shareholders' equity, the retained earnings component of equity for a corporation, caused by revenue, expense, gain, and loss transactions. It would be cumbersome to record revenue/expense, gain/loss transactions directly into the permanent retained earnings account. Recording these transactions in temporary accounts facilitates the preparation of the financial statements.

Question 2-5

Assets are increased by debits and decreased by credits. Liabilities and equity accounts are increased by credits and decreased by debits.

Question 2-6

Revenues and gains are increased by credits and decreased by debits. Expenses and losses are increased by debits (thus causing owners' equity to decrease) and decreased by credits (thus causing owners' equity to increase).

Answers to Questions (continued)

Question 2-7

The first step in the processing cycle is to identify external transactions affecting the accounting equation. Source documents, such as sales invoices, bills from suppliers and cash register tapes, help to identify the transactions and then provide the information necessary to process the transaction.

Question 2-8

Transaction analysis is the process of reviewing the source documents to determine the dual effect on the accounting equation and the specific elements involved.

Question 2-9

After transactions are recorded in a journal, the debits and credits must be transferred to the appropriate general ledger accounts. This transfer is called posting.

Question 2-10

Transaction 1 records the purchase of \$20,000 of inventory on account. Transaction 2 records a credit sale of \$30,000 and the corresponding cost of goods sold of \$18,000.

Question 2-11

An unadjusted trial balance is a list of the general ledger accounts and their balances at a time before any end-of-period adjusting entries have been recorded. An adjusted trial balance is prepared after adjusting entries have been recorded and posted to the accounts.

Answers to Questions (continued)

Question 2-12

Adjusting entries record the effect on financial position of internal events, those that do not involve an exchange transaction with another entity. They must be recorded at the end of any period when financial statements are prepared to properly reflect financial position and results of operations according to the accrual accounting model.

Question 2-13

Closing entries transfer the balances in the temporary owners' equity accounts to a permanent owners' equity account, retained earnings for a corporation. This is done only at the end of a fiscal year in order to reduce the temporary accounts to zero before beginning the next reporting year.

Question 2-14

Prepaid expenses represent assets recorded when a cash disbursement creates benefits beyond the current reporting period. Examples are supplies on hand at the end of a period, prepaid rent, and the cost of plant and equipment.

Question 2-15

The adjusting entry required when unearned revenues are earned is a debit to the unearned revenue liability and a credit to revenue.

Question 2-16

Accrued liabilities are recorded when an expense has been incurred that will not be paid until a subsequent reporting period. The adjusting entry required to record an accrued liability is a debit to an expense and a credit to a liability.

Answers to Questions (continued)

Question 2-17

Income statement - The purpose of the income statement is to summarize the operating activities of the company during a particular period of time. It is a change statement that is reporting the changes in owners' equity that occurred during the period as a result of operating transactions (revenues, expenses, gains and losses).

Balance sheet - The purpose of the balance sheet is to present the financial position of the company at a particular point in time. It is an organized array of assets, liabilities, and permanent owners' equity accounts.

Statement of cash flows - The purpose of the statement of cash flows is to disclose the events that caused cash to change during the period.

Statement of shareholders' equity - The purpose of the statement of shareholders' equity is to disclose the sources of the changes in the various permanent shareholders' equity accounts that occurred during the period.

Question 2-18

A worksheet provides a means of organizing the accounting information needed to prepare adjusting and closing entries and the financial statements. This error would result in an overstatement of revenue and thus net income and retained earnings, and an understatement of liabilities.

Question 2-19

Reversing entries are recorded at the beginning of a reporting period. They remove the effects of some of the adjusting entries made at the end of the previous reporting period. This simplifies the journal entries made during the new period by allowing cash payments or cash receipts to be entered directly into the expense or revenue account without regard to the accrual made at the end of the previous period.

Question 2-20

The purpose of special journals is to record, in chronological order, the dual effect of repetitive types of transactions, such as cash receipts, cash disbursements, credit sales and credit purchases.

Special journals simplify the recording process in the following ways: (1) journalizing the effects of a particular transaction is made more efficient through the use of specifically designed formats, (2) individual transactions are not posted to the general ledger accounts, but are accumulated in the special journals and a summary posting is made on a periodic basis, and (3) the responsibility for recording journal entries for the repetitive types of transactions is placed on individuals who have specialized training in handling them.

Answers to Questions (concluded)

Question 2-21

The general ledger is a collection of control accounts representing assets, liabilities, permanent and temporary shareholders' equity accounts. The subsidiary ledger contains a group of subsidiary accounts associated with a particular general ledger control account. For example, there will be a subsidiary ledger for accounts receivable that will keep track of the increases and decreases in the account receivable balance for each of the company's customers purchasing goods or services on credit. At any point in time, the balance in the accounts receivable control account should equal the sum of the balances in the accounts receivable subsidiary ledger accounts.

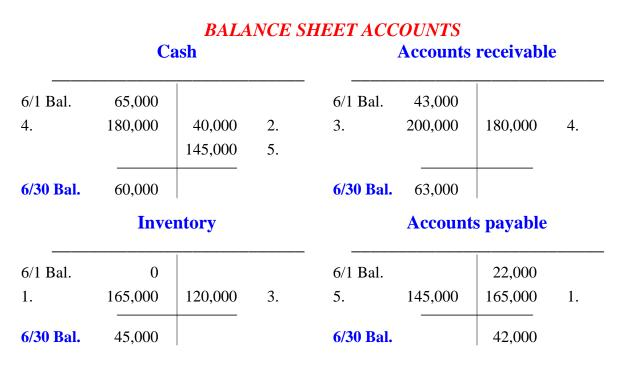
BRIEF EXERCISES

Brief Exercise 2-1

	1	Assets	= Liabilities + Paid-in Capital	+	Retained	Earnings
1.	+	165,000	(inventory) $+ 165,000$ (accounts payable)			
2.	-	40,000	(cash)	-	40,000	(expense)
3.	+	200,000	(accounts receivable)	+	200,000	(revenue)
	-	120,000	(inventory)	-	120,000	(expense)
4 .	+	180,000	(cash)			
	-	180,000	(accounts receivable)			
5.	-	145,000	(cash) - 145,000 (accounts payable)			

Brief Exercise 2-2

1.	Inventory	165,000	
	Accounts payable		165,000
2.	Salaries expense	40,000	
	Cash		40,000
3.	Accounts receivable	200,000	
	Sales revenue		200,000
	Cost of goods sold	120,000	
	Inventory		120,000
4.	Cash	180,000	
	Accounts receivable		180,000
5.	Accounts payable	145,000	
	Cash		145,000



INCOME STATEMENT ACCOUNTS

 Sales revenue
 Cost of goods sold

 0
 6/1 Bal.
 6/1 Bal.
 0

 200,000
 3.
 3.
 120,000

 200,000
 6/30 Bal.
 6/30 Bal.
 120,000

Salaries expense

6/1 Bal.	0	-
2.	40,000	
6/30 Bal.	40,000	

1.	Prepaid insurance	12,000	
	Cash		12,000
2.	Note receivable	10,000	
	Cash		10,000
3.	Equipment	60,000	
	Cash		60,000

Brief Exercise 2-5

1.	Insurance expense (\$12,000 x ³ /12)	3,000	
	Prepaid insurance		3,000
2.	Interest receivable (\$10,000 x 6% x ⁶ / ₁₂)	300	
	Interest revenue		300
3.	Depreciation expense	12,000	
	Accumulated depreciation - equipment		12,000

Brief Exercise 2-6

Net income would be higher by \$14,700 (\$3,000 - 300 + 12,000).

1.	Service revenue	4,000	
	Unearned service revenue		4,000
2.	Advertising expense (\$2,000 x ¹ /2)	1,000	
	Prepaid advertising		1,000
3.	Salaries expense	16,000	
	Salaries payable		16,000
4.	Interest expense (\$60,000 x 8% x ⁴ / ₁₂)	1,600	
	Interest payable		1,600

Brief Exercise 2-8

Assets would be higher by \$1,000, the amount of prepaid advertising that expired during the month. Liabilities would be lower by \$21,600 (\$4,000 + 16,000 + 1,600). Shareholders' equity (and net income for the period) would be higher by \$22,600.

Brief Exercise 2-9

BOWLER CORPORAT	ION	
Income Statement		
For the Year Ended December	31, 2009	
Sales revenue		\$325,000
Cost of goods sold		168,000
Gross profit		157,000
Operating expenses:		
Salaries	\$45,000	
Rent	20,000	
Depreciation	30,000	
Miscellaneous	12,000	
Total operating expenses		107,000
Net income		<u>\$ 50,000</u>

ION	
	\$ 5,000
	10,000
	16,000
	31,000
100.000	
<u>(40,000</u>)	60,000
	<u>\$91,000</u>
' Equity	
	\$ 20,000
	\$ 20,000 12,000
	32,000
	52,000
\$50,000	
	59,000
	\$91,000
	<u>*/ 1,000</u>
	100,000 (<u>40,000</u>)

Sales revenue Income summary		850,000
Income summary	815,000	
Cost of goods sold		580,000
Salaries expense		180,000
Rent expense		40,000
Interest expense		15,000
Income summary (\$850,000 - 815,000)	35,000	
Retained earnings		35,000

Brief Exercise 2-12

Revenues	\$428,000*
Expenses:	
Salaries	(240,000)
Utilities	(33,000)**
Advertising	(12,000)
Net Income	<u>\$143,000</u>

*\$420,000 cash received plus \$8,000 increase (\$60,000 - 52,000) in amount due from customers:

Cash	420,000	
Accounts receivable (increase in account)	8,000	
Sales revenue (to balance)		428,000

** \$35,000 cash paid less \$2,000 decrease in amount owed to utility company:

Utilities expense (to balance)	33,000	
Utilities expense payable (decrease in account)	2,000	
Cash		35,000

EXERCISES

Exercise 2-1

	A	Assets	=	Liabilities + Paid-in Capital +	Re	etained Ea	rnings
1.	+	300,000	(cash)	+ 300,000 (common	n sto	ck)	
2.	-	10,000	(cash)				
	+	40,000	(equipment)	+ 30,000 (note payable)			
3.	+	90,000	(inventory)	+ 90,000 (accounts payable)			
4.	+	120,000	(accounts red	ceivable)	+	120,000	(revenue)
	-	70,000	(inventory)		-	70,000	(expense)
5.	-	5,000	(cash)		-	5,000	(expense)
6.	-	6,000	(cash)				
	+	6,000	(prepaid insu	irance)			
7.	-	70,000	(cash)	- 70,000 (accounts payable)			
8.	+	55,000	(cash)				
	-	55,000	(accounts red	ceivable)			
9.	-	1,000	(accumulated	d depreciation)	-	1,000	(expense)

1.	Cash	300,000	
	Common stock		300,000
2.	Equipment	40,000	
	Note payable		30,000
	Cash		10,000
3.	Inventory	90,000	
	Accounts payable		90,000
4.	Accounts receivable	120,000	
	Sales revenue		120,000
	Cost of goods sold	70,000	
	Inventory		70,000
5.	Rent expense	5,000	
	Cash		5,000
6.	Prepaid insurance	6,000	
	Cash		6,000
7.	Accounts payable	70,000	
	Cash		70,000
8.	Cash	55,000	
	Accounts receivable		55,000
9.	Depreciation expense	1,000	
	Accumulated depreciation		1,000

Cash				Accounts receivable			
3/1 Bal.	0			3/1 Bal.	0		
1.	300,000	10,000	2.	4.	120,000	55,000	8.
8.	55,000	5,000	5.				
		6,000	6.				
		70,000	7.				
3/31 Bal.	264,000			3/31 Bal.	65,000		
	Inve	entory			Prepaid	Insurance	1
3/1 Bal.	0			3/1 Bal.	0		
3.	90,000	70,000	4.	6.	6,000		
3/31 Bal.	20,000			3/31 Bal.	6,000		
	Equi	pment		Accumulated depreciation			
3/1 Bal.	0					0	3/1 Bal
2.	40,000					1,000	9.
3/31 Bal.	40,000					1,000	3/31 Ba
	Accounts payable			Note payable			
		0	3/1 Bal.			0	3/1 Bal
7.	70,000	90,000	3.			30,000	2.
		20,000	3/31 Bal.			30,000	3/31 Ba
	Comm	on stock					
			3/1 Bal.				
		0	5/1 Dal.				
		0 300,000	5/1 Баі. 1.				

Exercise 2-3 (concluded)

INCOME STATEMENT ACCOUNTS

	Sales revenue				Cost of go	oods sold
		0	3/1 Bal. 4.	3/1 Bal.	0	
		120,000	4.	4.	70,000	
		120,000	3/31 Bal.	3/31 Bal.	70,000	
	Rent e	expense		D	epreciatio	on expense
3/1 Bal.	0			3/1 Bal.	0	
5.	5,000			9.	1,000	
3/31 Bal.	5,000			3/31 Bal.	1,000	
Account '	Title			Deb	oits	Credits
Cash				264,000		
Accounts Inventory		e			,000 ,000	
Prepaid insurance					,000	
Equipmen					000	
Accumula		ciation				1,000
Accounts	payable					20,000
Note paya						30,000
	Common stock				300,000	
Sales reve				-	000	120,000
Cost of go				-	000	
Rent expe		50			,000 ,000	
Depreciat	Totals	190		$\frac{1}{471}$		471,000

1.	Cash	500,000	
	Common stock		500,000
2.	Furniture and fixtures	100,000	
	Cash		40,000
	Note payable		60,000
3.	Inventory	200,000	
	Accounts payable		200,000
4.	Accounts receivable	280,000	
	Sales revenue		280,000
	Cost of goods sold	140,000	
	Inventory		140,000
5.	Rent expense	6,000	
	Cash		6,000
6.	Prepaid insurance	3,000	
	Cash		3,000
7.	Accounts payable	120,000	
	Cash		120,000
8.	Cash	55,000	
	Accounts receivable		55,000
9.	Retained earnings	5,000	
	Cash		5,000
10.	Depreciation expense	2,000	
	Accumulated depreciation		2,000
11.	Insurance expense (\$3,000 ÷ 12 months)	250	
	Prepaid insurance		250

List A

- <u>k</u> 1. Source documents
- <u>e</u> 2. Transaction analysis
- <u>a</u> 3. Journal
- <u>j</u> 4. Posting <u>f</u> 5. Unadjusted trial balance
- b 6. Adjusting entries
- h 7. Adjusted trial balance
- <u>c</u> 8. Financial statements
- <u>d</u> 9. Closing entries
- <u>g</u> 10. Post-closing trial balance
- <u>i</u> 11. Worksheet

Exercise 2-6

Increase (I) or Decrease (D)

Account

	_	
1.	<u> </u>	Inventory
2.	<u> I </u>	Depreciation expense
3.	D	Accounts payable
4.	<u> I </u>	Prepaid rent
5.	D	Sales revenue
6.	D	Common stock
7.	D	Wages payable
8.	Ι	Cost of goods sold
9.	Ι	Utility expense
10.	Ι	Equipment
11.	<u> </u>	Accounts receivable
12.	D	Allowance for uncollectible accounts
13.	Ι	Bad debt expense
14.	<u> </u>	Interest expense
15.	D	Interest revenue
16.	D	Gain on sale of equipment

Intermediate Accounting, 5/e

List B

- a. Record of the dual effect of a transaction in debit/credit form.
- b. Internal events recorded at the end of a reporting period.
- c. Primary means of disseminating information to external decision makers.
- d. To zero out the owners' equity temporary accounts.
- e. Determine the dual effect on the accounting equation.
- f. List of accounts and their balances before recording adjusting entries.
- g. List of accounts and their balances after recording closing entries.
- h. List of accounts and their balances after recording adjusting entries.
- i. A means of organizing information; not part of the formal accounting system.
- j. Transferring balances from the journal to the ledger.
- k. Used to identify and process external transactions.

		Account(s)	Account(s)
		Debited	Credited
Exan	pple: Purchased inventory for cash	3	5
1.	Paid a cash dividend.	10	5
2.	Paid rent for the next three months.	8	5
3.	Sold goods to customers on account.	4,16	9,3
4.	Purchased inventory on account.	3	1
5.	Purchased supplies for cash.	6	5
6.	Paid employees wages for September.	15	5
7.	Issued common stock in exchange for cash.	5	12
8.	Collected cash from customers for goods sold in 3	. 5	4
9.	Borrowed cash from a bank and signed a note.	5	11
10.	At the end of October, recorded the amount of		
	supplies that had been used during the month.	7	6
11.	Received cash for advance payment from custome	er. 5	13
12.	Accrued employee wages for October.	17	15

Exercise 2-8

10,000	
	10,000
15,000	
	15,000
4,500	
	4,500
18,000	
	18,000
4,000	
	4,000
1,500	
	1,500
	15,000 4,500 18,000 4,000

1. Interest receivable (\$90,000 x 8% x ³ / ₁₂)	1,800	
Interest revenue		1,800
2. Rent expense (\$6,000 x ² /3)	4,000	
Prepaid rent		4,000
3. Rent revenue ($(12,000 \times 7/12)$)	7,000	
Unearned rent revenue		7,000
4. Depreciation expense	4,500	
Accumulated depreciation		4,500
5. Salaries expense	8,000	
Salaries payable		8,000
6. Supplies expense (\$2,000 + 6,500 - 3,250)	5,250	
Supplies		5,250

Exercise 2-10

\$7,200 represents nine months of interest on a \$120,000 note, or 75% of annual interest.
 \$7,200 ÷ .75 = \$9,600 in annual interest
 \$9,600 ÷ \$120,000 = 8% interest rate

Or, $$7,200 \div $120,000 = .06$ nine-month rate To annualize the nine month rate: $.06 \ge 12/9 = .08$ or 8%

- 2. \$60,000 ÷ 12 months = \$5,000 per month in rent
 \$35,000 ÷ \$5,000 = 7 months expired. The rent was paid on June 1, seven months ago.
- 3. \$500 represents two months (November and December) in accrued interest, or \$250 per month.
 \$250 x 12 months = \$3,000 in annual interest Principal x 6% = \$3,000 Principal = \$3,000 ÷ .06 = \$50,000 note

Requirement 1

BLUEBOY CHEESE CORP Income Statement For the Year Ended Decembe		
Sales revenue		\$800,000
Cost of goods sold		480,000
Gross profit		320,000
Operating expenses: Salaries Rent Depreciation Bad debt Total operating expenses	\$120,000 30,000 60,000 <u>5,000</u>	215,000
Operating income		105,000
Other expense:		
Interest		4,000
Net income		<u>\$101,000</u>

Exercise 2-11 (continued)

BLUEBOY CHEESE CORPORATION Balance Sheet At December 31, 2009					
Assets					
Current assets: Cash Accounts receivable Less: Allowance for uncollectible accounts Inventory Prepaid rent Total current assets	\$300,000 <u>(20,000</u>)	\$ 21,000 280,000 50,000 <u>10,000</u> 361,000			
Property and equipment: Equipment Less: Accumulated depreciation Total assets Liabilities and Shareholders	600,000 <u>(250,000</u>) 5' Equity	<u>350,000</u> <u>\$711,000</u>			
Current liabilities: Accounts payable Salaries payable Interest payable Note payable Total current liabilities		\$ 40,000 8,000 2,000 <u>60,000</u> 110,000			
Shareholders' equity: Common stock Retained earnings Total shareholders' equity Total liabilities and shareholders' equity	\$400,000 _201,000*	<u>601,000</u> <u>\$711,000</u>			

*Beginning balance of \$100,000 plus net income of \$101,000.

Exercise 2-11 (concluded)

Requirement 2

Sales revenue Income summary	800,000	800,000
Income summary	699,000	
Cost of goods sold		480,000
Salaries expense		120,000
Rent expense		30,000
Depreciation expense		60,000
Interest expense		4,000
Bad debt expense		5,000
Income summary (\$800,000 - 699,000)	101,000	
Retained earnings		101,000

December 31, 2009 Sales revenue	750,000	
Interest revenue	3,000	
Income summary		753,000
Income summary	576,000	
Cost of goods sold		420,000
Salaries expense		100,000
Rent expense		15,000
Depreciation expense		30,000
Interest expense		5,000
Insurance expense		6,000
Income summary (\$753,000 - 576,000)	177,000	
Retained earnings		177,000

December 31, 2009 Sales revenue	492,000	
Interest revenue	6,000	
Gain on sale of investments	8,000	
Income summary	,	506,000
Income summary	440,000	
Cost of goods sold		284,000
Salaries expense		80,000
Insurance expense		12,000
Interest expense		4,000
Advertising expense		10,000
Income tax expense		30,000
Depreciation expense		20,000
Income summary (\$506,000 – 440,000)	66,000	
Retained earnings		66,000

Exercise 2-14

Requirement 1

Supplies					
11/30 Balance	1,500				
Purchased	?	Expense	2,000		
12/31 Balance	3,000				

Cost of supplies purchased = 3,000 + 2,000 - 1,500 = 3,500

Exercise 2-14 (continued)

Requirement 2

	Prepaid	insurance	_
11/30 Balance	6,000		
		Expense	?
			_
12/31 Balance	4,500		

Insurance expense for December = 6,000 - 4,500 = 1,500

December 31, 2009		
Insurance expense	1,500	
Prepaid insurance	,	1,500

Requirement 3

Wages payable					
Wages paid	10,000	10,000 11/30 Balance ? Accrued wages			
		15,000 12/31 Balance			

Accrued wages for December = **\$15,000**

December 31, 2009		
Vages expense	15,000	
Wages payable		15,000

Exercise 2-14 (concluded)

Requirement 4

Unearned rent revenue			
	2,000	11/30 Balance	
Earned for Dec. 1,000			
	1,000	12/31 Balance	

Rent revenue recognized each month = $3,000 \times \frac{1}{3} = 1,000$

December 31, 2009 Unearned rent revenue Rent revenue	,	1,000	
--	---	-------	--

Requirement 1

2009 Feb. 1	Cash	Debit 12,000	Credit
	Note payable	,	12,000
April 1	Prepaid insurance Cash	3,600	3,600
July 17	Supplies Accounts payable	2,800	2,800
Nov. 1	Note receivable Cash	6,000	6,000

Requirement 2

2009 Dec. 31	Interest expense (\$12,000 x 10% x ¹¹ /12)	Debit 1,100	Credit
	Interest payable	_,	1,100
Dec. 31	Insurance expense (\$3,600 x ⁹ /24) Prepaid insurance	1,350	1,350
Dec. 31	Supplies expense (\$2,800 - 1,250) Supplies	1,550	1,550
Dec. 31	Interest receivable Interest revenue (\$6,000 x 8% x ² /12)	80	80

Unadjusted net income	\$30,000
Adjustments:	
a. Only \$2,000 in insurance should be expensed	+ 4,000
b. Sales revenue overstated	- 1,000
c. Supplies expense overstated	+ 750
d. Interest expense understated ($20,000 \times 12\% \times 3/12$)	<u>- 600</u>
Adjusted net income	\$33,150

Stanley and Jones Lawn Servi Income Statement For the Year Ended Decembe		
Sales revenue (1)		\$315,000
Operating expenses:		
Salaries	\$180,000	
Supplies (2)	24,500	
Rent	12,000	
Insurance (3)	4,000	
Miscellaneous (4)	21,000	
Depreciation	10,000	
Total operating expenses		251,500
Operating income		63,500
Other expense:		
Interest (5)		1,500
Net income		<u>\$62,000</u>

(1) \$320,000 cash collected less \$5,000 decrease in accounts receivable.

Cash	320,000	
Accounts receivable (decrease in account)		5,000
Sales revenue (to balance)		315,000

(2) \$25,000 cash paid for the purchase of supplies less \$500 increase in supplies.

Supplies expense (to balance)	24,500	
Supplies (increase in account)	500	
Cash		25,000

Exercise 2-17 (concluded)

(3) \$6,000 cash paid for insurance less \$2,000 ending balance in prepaid insurance.

Insurance expense (to balance)	4,000	
Prepaid insurance (increase in account)	2,000	
Cash		6,000

(4) \$20,000 cash paid for miscellaneous expenses plus increase in accrued liabilities.

Miscellaneous expense (to balance)	21,000	
Accrued liabilities (increase in account)		1,000
Cash		20,000

(5) $100,000 \ge 6\% \ge 3/12 = 1,500$

Interest expense	1,500	
Interest payable		1,500

Exercise 2-18 **Requirement 1**

Account Title	Unadjusted Tri	ial Balance	Adjusti	ng Entries	Adjusted Tri	sted Trial Balance Income Statement		Balanc	e Sheet	
	Dr.	Cr.	Dr.	Cr.	Dr.	Cr.	Dr.	Cr.	Dr.	Cr.
Cash	20,000				20,000				20,000	
Accounts receivable	35,000				35,000				35,000	
Allowance for										
uncollectible accounts		2,000		(2) 3,000		5,000				5,000
Prepaid rent	5,000				5,000				5,000	
Inventory	50,000				50,000				50,000	
Equipment	100,000				100,000				100,000	
Accumulated depreciation-										
equipment		30,000		(1) 10,000		40,000				40,000
Accounts payable		23,000				23,000				23,000
Wages payable		0		(3) 4,000		4,000				4,000
Common stock		100,000				100,000				100,000
Retained earnings		29,000				29,000				29,000
Sales revenue		323,000				323,000		323,000		
Cost of goods sold	180,000				180,000		180,000			
Wage expense	71,000		(3) 4,000		75,000		75,000			
Rent expense	30,000				30,000		30,000			
Depreciation expense	0		(1) 10,000		10,000		10,000			
Utility expense	12,000				12,000		12,000			
Bad debt expense	4,000		(2) 3,000		7,000		7,000			
Net Income							9,000			9,000
Totals	507,000	507,000	17,000	17,000	524,000	524,000	323,000	323,000	210,000	210,000

Exercise 2-18 (continued)

Requirement 2

Income Statement For the Year Ended December	r 31, 2009	
Sales revenue		\$323,000
Cost of goods sold		180,000
Gross profit		143,000
Operating expenses:		
Wages	\$75,000	
Rent	30,000	
Depreciation	10,000	
Utility	12,000	
Bad debt	7,000	
Total operating expenses		_134,000

Exercise 2-18 (concluded)

WOLKSTEIN DRUG COMPA Balance Sheet At December 31, 2009	ANY	
Assets		
Current assets: Cash Accounts receivable\$ Less: Allowance for uncollectible accounts Inventory Prepaid rent Total current assets	35,000 (5,000)	20,000 30,000 50,000 <u>5,000</u> 05,000
1 1	<u>\$10</u>	<u>50,000</u> 55,000
Current liabilities: Accounts payable Wages payable Total current liabilities		23,000 <u>4,000</u> 27,000
Shareholders' equity: Common stock		<u>38,000</u> 55,000

*Beginning balance of \$29,000 plus net income of \$9,000.

Requirement 1

June 30 - adjusting entry		
Wages expense ($\$10,000 \times 3/5$)	6,000	
Wages payable		6,000

July 1 - reversing entry		
Wages payable	6,000	
Wages expense	,	6,000

10,000	
1	0,000
-	- ,

Requirement 2

June 30 - adjusting entry		
Wages expense	6,000	
Wages payable	·	6,000

July 2 - payment of salaries		
Wages expense	4,000	
Wages payable	6,000	
Cash	,	10.000

Exercise 2-20

Requirement 1

The accountant would reverse adjusting entry 1, the accrual of interest receivable, and entry 5, the accrual of salaries payable.

1. Interest receivable (\$90,000 x 8% x ³ / ₁₂)	1,800	
Interest revenue		1,800
5. Salaries expense	8,000	
Salaries payable		8,000
Requirement 3		
1. Interest revenue	1,800	
Interest receivable		1,800
5. Salaries payable	8,000	
Salaries expense		8,000

Exercise 2-21

1.	Transaction Purchased merchandise on account.	Journal PJ
2.	Collected an account receivable.	CR
3.	Borrowed \$20,000 and signed a note.	CR
4.	Recorded depreciation expense.	GJ
5.	Purchased equipment for cash.	CD
6.	Sold merchandise for cash. (the sale only, not the cost of the merchandise)	CR
7.	Sold merchandise on credit. (the sale only, not the cost of the merchandise)	SJ
8.	Recorded accrued wages payable.	GJ
9.	Paid employee wages.	CD
10.	Sold equipment for cash.	CR
11.	Sold equipment on credit.	GJ
12.	Paid a cash dividend to shareholders.	CD
13.	Issued common stock in exchange for cash.	CR
14.	Paid accounts payable.	CD

CPA REVIEW QUESTIONS

1. **b.** A net decrease in accounts receivable means that cash collections exceeded accrual revenue. Therefore, cash basis income would be higher when compared to accrual basis. A net decrease in accrued liabilities indicates that cash payments for expenses are greater than accrual expenses. Therefore, cash basis income would be lower than accrual basis income.

2. a. Cash basis income: Cash collected in May	\$3,200,000
Accrual basis income:	
Revenue recognized in April	\$3,200,000
Less: Expenses recognized in April	<u>(1,500,000</u>)
Income	\$1,700,000

3. **b.** The amount accrued as commissions for each salesperson will be any commissions due over and above the fixed salary as follows:

	Ebod salary	<u>Commissions</u>	Excess
Α.	\$1 U,UUU	\$ 8,000	\$U
A	\$14,000	\$24,000	\$10,000
C	\$18,000	\$36,000	\$18,000

The amount accrued is \$28,000.

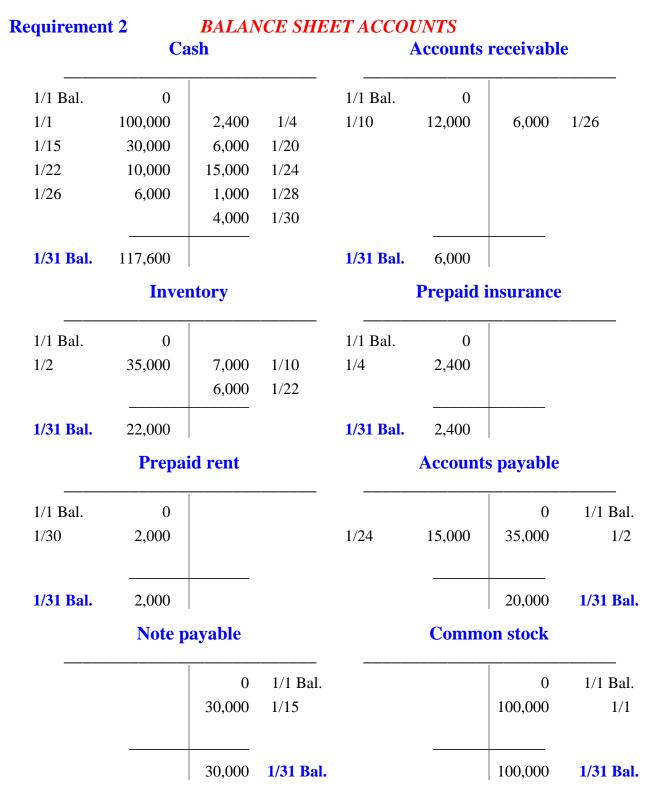
4.	d.	Expense recognized	\$437,500
		Add: Increase in prepaid insurance	17,500
		Cash paid for insurance	\$455,000

5. **d.** The event is recorded as an increase to accounts receivable and an increase in revenue. An increase to accounts receivable represents an increase in assets and the increase in revenue will increase net income which will in turn increase retained earnings.

PROBLEMS

Problem 2-1

2009		Debit	Credit
Jan. 1	Cash Common stock	100,000	100,000
Jan. 2	Inventory Accounts payable	35,000	35,000
Jan. 4	Prepaid insurance Cash	2,400	2,400
Jan. 10	Accounts receivable Sales revenue	12,000	12,000
Jan. 10	Cost of goods sold Inventory	7,000	7,000
Jan. 15	Cash Note payable	30,000	30,000
Jan. 20	Wages expense Cash	6,000	6,000
Jan. 22	Cash Sales revenue	10,000	10,000
Jan. 22	Cost of goods sold Inventory	6,000	6,000
Jan. 24	Accounts payable Cash	15,000	15,000
Jan. 26	Cash Accounts receivable	6,000	6,000
Jan. 28	Utilities expense Cash	1,000	1,000
Jan. 30	Prepaid rent	2,000	1,000
	Rent expense Cash	2,000	4,000



INCOME STATEMENT ACCOUNTS

Sales I Cycline	Sal	les	revenue
-----------------	-----	-----	---------

Cost of goods sold

		0 12,000	1/1 Bal. 1/10	 1/1 Bal. 1/10	0 7,000	
		10,000	1/22	1/22	6,000	
		22,000	1/31 Bal.	1/31 Bal.	13,000	
	Wages	expense			Rent ex	pense
/1 Bal.	0			1/1 Bal.	0	
20	6,000			1/30	2,000	
31 Bal.	6,000			1/31 Bal.	2,000	
		expense				

1/1 Bal.	0	
1/28	1,000	
1/31 Bal.	1,000	

Problem 2-1 (concluded)

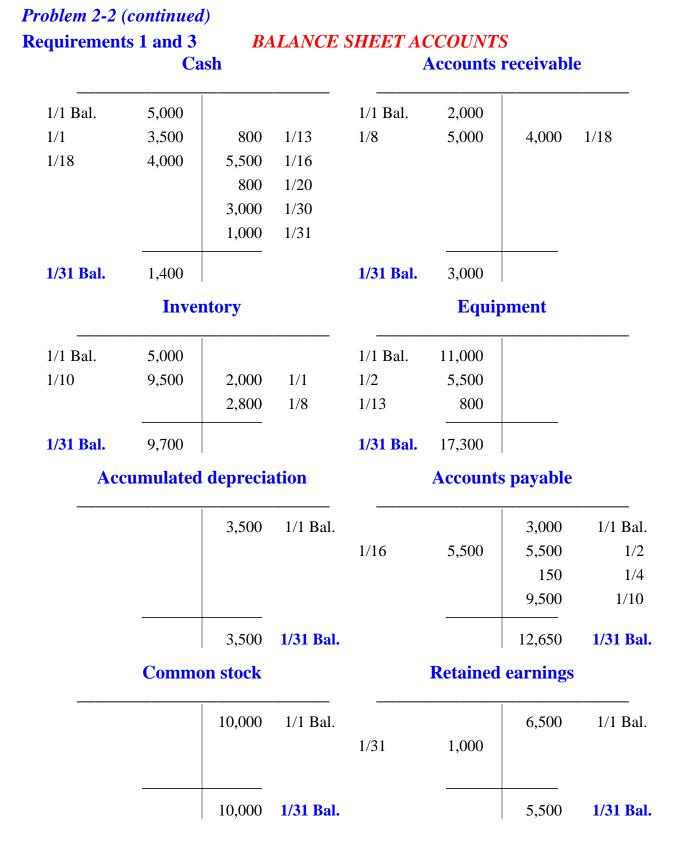
Requirement 3

_

Account Title	Debits	Credits
Cash	117,600	
Accounts receivable	6,000	
Inventory	22,000	
Prepaid insurance	2,400	
Prepaid rent	2,000	
Accounts payable		20,000
Note payable		30,000
Common stock		100,000
Sales revenue		22,000
Cost of goods sold	13,000	
Wages expense	6,000	
Utilities expense	1,000	
Rent expense	2,000	
Totals	<u>172,000</u>	<u>172,000</u>

Problem 2-2

2009	Cash	Debit	Credit
Jan. 1	Cash Sales revenue	3,500	3,500
Jan. 1	Cost of goods sold Inventory	2,000	2,000
Jan. 2	Equipment Accounts payable	5,500	5,500
Jan. 4	Advertising expense Accounts payable	150	150
Jan. 8	Accounts receivable Sales revenue	5,000	5,000
Jan. 8	Cost of goods sold Inventory	2,800	2,800
Jan. 10	Inventory Accounts payable	9,500	9,500
Jan. 13	Equipment Cash	800	800
Jan. 16	Accounts payable Cash	5,500	5,500
Jan. 18	Cash Accounts receivable	4,000	4,000
Jan. 20	Rent expense Cash	800	800
Jan. 30	Wage expense Cash	3,000	3,000
Jan. 31	Retained earnings Cash	1,000	1,000



1/31 Bal.

INCOME STATEMENT ACCOUNTS

	Sales revenue			Cost of goods sold		
		0	1/1 Bal.	1/1 Bal.	0	
		3,500	1/1	1/1	2,000	
		5,000	1/8	1/8	2,800	
		8,500	1/31 Bal.	1/31 Bal.	4,800	
	Rent ex	xpense			Wage e	xpense
1/1 Bal.	0			1/1 Bal.	0	
1/20	800			1/30	3,000	

1/31 Bal.

3,000

Advertising expense

1/1 Bal.	0	
1/4	150	
1/31 Bal.	150	

800

Problem 2-2 (concluded)

Account Title	Debits	Credits
Cash	1,400	
Accounts receivable	3,000	
Inventory	9,700	
Equipment	17,300	
Accumulated depreciation		3,500
Accounts payable		12,650
Common stock		10,000
Retained earnings		5,500
Sales revenue		8,500
Cost of goods sold	4,800	
Wage expense	3,000	
Rent expense	800	
Advertising expense	150	
Totals	<u>40,150</u>	<u>40,150</u>

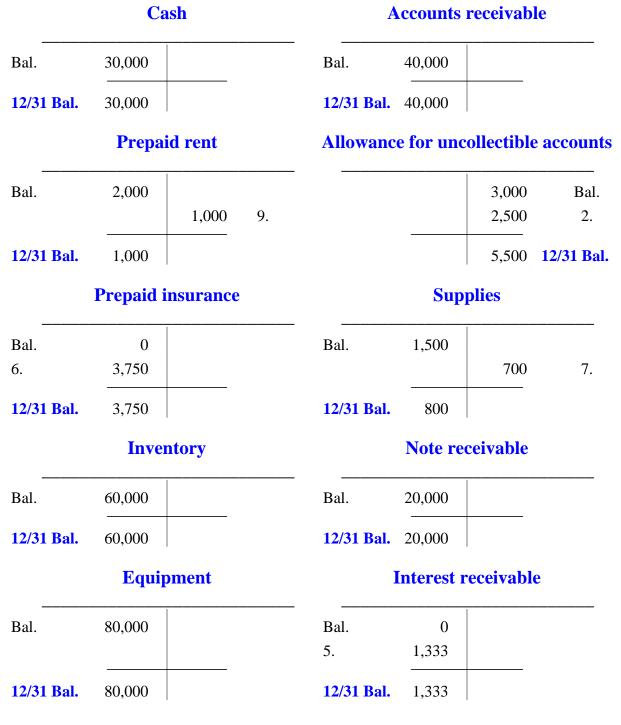
Problem 2-3

1.	Depreciation expense	10,000	
	Accumulated depreciation		10,000
2.	Bad debt expense (\$5,500 - 3,000)	2,500	
	Allowance for uncollectible accounts		2,500
3.	Wage expense	1,500	
	Wages payable		1,500
4 .	Interest expense (\$50,000 x 12% x ³ /12)	1,500	
	Interest payable		1,500
5.	Interest receivable (\$20,000 x 8% x ¹⁰ /12)	1,333	
	Interest revenue		1,333
6.	Prepaid insurance (\$6,000 x ¹⁵ /24)	3,750	
	Insurance expense		3,750
7.	Supplies expense (\$1,500 - 800)	700	
	Supplies		700
8.	Sales revenue	2,000	
	Unearned revenue		2,000
9.	Rent expense	1,000	
	Prepaid rent		1,000

Problem 2-4

Requirements 1 and 2

BALANCE SHEET ACCOUNTS



	Accounts payable	Accumulated depreciation	
Bal.	28,000	Bal.	30,000
		1.	10,000
12/31 Ba	28,000	12/31 Bal.	40,000
	Note payable		Wages payable
Bal.	50,000	Bal.	0
		3.	1,500
12/31 Ba	50,000	12/31 Bal.	1,500
	Unearned revenue		Interest payable
Bal.	0	Bal.	0
8.	2,000	4.	1,500
12/31 Ba	2,000	12/31 Bal.	1,500
	Retained earnings		Common stock
Bal.	24,500	Bal.	60,000
12/31 Ba	24,500	12/31 Bal.	60,000

Problem 2-4 (continued) INCOME STATEMENT ACCOUNTS

	Sales	revenue			Interest	revenue	
8.	2,000	148,000	Bal.			0 1,333	 Bal. 5.
0.		146,000	12/31 Bal.			1,333	12/31 Ba
	Cost of g	goods sold	1		Wage e	expense	
Bal.	70,000			Bal.	18,900		
				3.	1,500		
12/31 Bal.	70,000			12/31 Bal.	20,400		
	Rent o	expense		D	epreciati	on expens	se
Bal.	11,000			Bal.	0		
9.	1,000			1.	10,000		
12/31 Bal.	12,000			12/31 Bal.	10,000		
	Interest	t expense			Supplies	expense	
Bal.	0			Bal.	1,100		
4.	1,500			7.	700		
12/31 Bal.	1,500			12/31 Bal.	1,800		
	Insurance	e expens	e		Bad debt	t expense	
Bal.	6,000			Bal.	3,000		
		3,750	6.	2.	2,500		
12/31 Bal.	2,250			12/31 Bal.	5,500		

Account Title	Debits	Credits
Cash	30,000	
Accounts receivable	40,000	
Allowance for uncollectible accounts		5,500
Prepaid rent	1,000	
Prepaid insurance	3,750	
Supplies	800	
Inventory	60,000	
Note receivable	20,000	
Interest receivable	1,333	
Equipment	80,000	
Accumulated depreciation-equipment		40,000
Accounts payable		28,000
Wages payable		1,500
Note payable		50,000
Interest payable		1,500
Unearned revenue		2,000
Common stock		60,000
Retained earnings		24,500
Sales revenue		146,000
Interest revenue		1,333
Cost of goods sold	70,000	
Wage expense	20,400	
Rent expense	12,000	
Depreciation expense	10,000	
Interest expense	1,500	
Supplies expense	1,800	
Insurance expense	2,250	
Bad debt expense	5,500	
Totals	<u>360,333</u>	<u>360,333</u>

PASTINA COMPANY Income Statement						
For the Year Ended Decemb	Del 51, 2009					
Sales revenue		\$146,000 70,000				
Cost of goods sold Gross profit		76,000				
Operating expenses:						
Wages	\$20,400					
Rent	12,000					
Depreciation	10,000					
Supplies	1,800					
Insurance	2,250					
Bad debt	5,500					
Total operating expenses		51,950				
Operating income		24,050				
Other income (expense):						
Interest revenue	1,333					
Interest expense	<u>(1,500</u>)	(167)				
Net income		<u>\$ 23,883</u>				

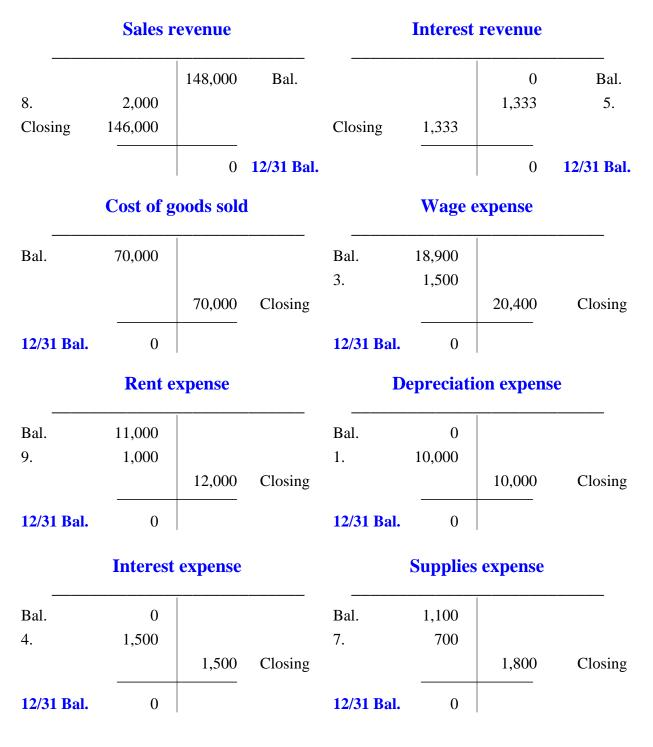
PASTINA COMPANY

Statement of Shareholders' Equity For the Year Ended December 31, 2009

			Total
	Common	Retained	Shareholders'
	Stock	Earnings	Equity
Balance at January 1, 2009	\$60,000	\$28,500	\$ 88,500
Issue of common stock	- 0 -		- 0 -
Net income for 2009		23,883	23,883
Less: Dividends		(4,000)	(4,000)
Balance at December 31, 2009	<u>\$60,000</u>	<u>\$48,383</u>	<u>\$108,383</u>

PASTINA COMPAN Balance Sheet At December 31, 200		
Assets		
Current assets: Cash Accounts receivable Less: Allowance for uncollectible accounts Supplies Inventory Note receivable Interest receivable Prepaid rent Prepaid insurance Total current assets	\$40,000 <u>(5,500</u>)	30,000 34,500 800 60,000 20,000 1,333 1,000 3,750 151,383
Equipment Less: Accumulated depreciation Total assets Liabilities and Shareholders	80,000 <u>(40,000</u>) s' Equity	<u>40,000</u> <u>\$191,383</u>
Current liabilities Accounts payable Wages payable Note payable Interest payable Unearned revenue Total current liabilities		\$ 28,000 1,500 50,000 1,500 <u>2,000</u> 83,000
Shareholders' equity: Common stock Retained earnings Total shareholders' equity Total liabilities and shareholders' equity	\$60,000 <u>48,383</u>	<u>108,383</u> <u>\$191,383</u>

Sales revenue	146,000	
Interest revenue	1,333	
Income summary		147,333
Income summary	123,450	
Cost of goods sold		70,000
Wage expense		20,400
Rent expense		12,000
Depreciation expense		10,000
Interest expense		1,500
Supplies expense		1,800
Insurance expense		2,250
Bad debt expense		5,500
Income summary (\$147,333 - 123,450)	23,883	
Retained earnings	,	23,883



12/31 Bal.

Insurance expense]	Bad deb	t expense	
Bal.	6,000			Bal.	3,000		
		3,750	6.	2.	2,500		
		2,250	Closing			5,500	Closing
12/31 Bal.	0			12/31 Bal.	0		
	Income s	summary		1	Retained	earnings	
Bal.	0					24,500	Bal.
		147,333	Closing				
Closing	123,450						
Closing	23,883					23,883	Closing

0

48,383

12/31 Bal.

Problem 2-4 (concluded)

Account Title	Debits	Credits
Cash	30,000	
Accounts receivable	40,000	
Allowance for uncollectible accounts		5,500
Prepaid rent	1,000	
Prepaid insurance	3,750	
Supplies	800	
Inventory	60,000	
Note receivable	20,000	
Interest receivable	1,333	
Equipment	80,000	
Accumulated depreciation-equipment		40,000
Accounts payable		28,000
Wages payable		1,500
Note payable		50,000
Interest payable		1,500
Unearned revenue		2,000
Common stock		60,000
Retained earnings		48,383
Totals	236,883	<u>236,883</u>

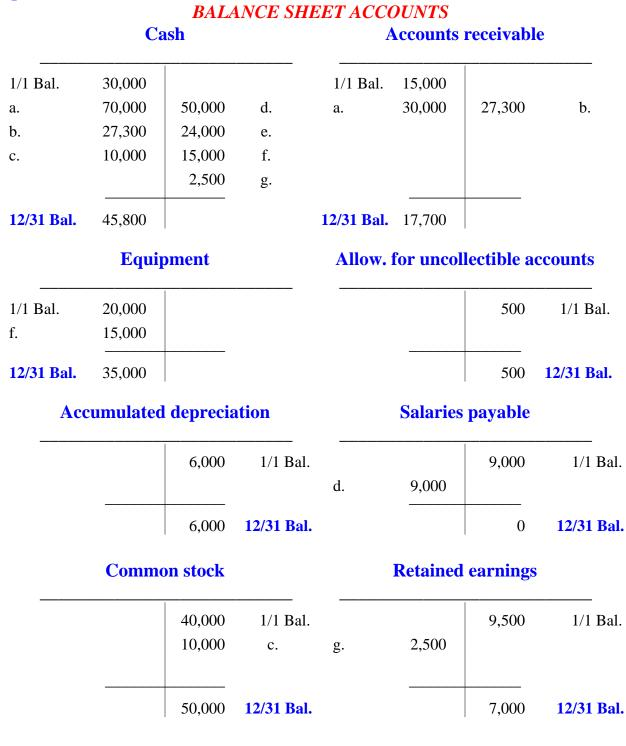
Problem 2-5

Bad debt expense	1,500	
Allowance for uncollectible accounts		1,500
Rent expense	800	
Prepaid rent		800
Supplies expense	700	
Supplies		700
Interest receivable	1,500	
Interest revenue		1,500
Depreciation expense	5,000	
Accumulated depreciation		5,000
Wage expense	6,200	
Wages payable		6,200
Interest expense	2,500	
Interest payable		2,500
Rent revenue	2,000	
Unearned rent revenue		2,000

Problem 2-6

a. Cash	70,000	
Accounts receivable	30,000	
Service revenue		100,000
b. Cash	27,300	
Accounts receivable		27,300
c. Cash	10,000	
Common stock		10,000
d. Salaries expense	41,000	
Salaries payable	9,000	
Cash		50,000
e. Miscellaneous expenses	24,000	
Cash		24,000
f. Equipment	15,000	
Cash		15,000
g. Retained earnings	2,500	
Cash		2,500

Requirements 1 and 3



_

INCOME STATEMENT ACCOUNTS

Service revenue

Miscellaneous expenses

	0 100,000	1/1 Bal. a.	1/1 Bal. e.	0 24,000	
	100,000	12/31 Bal.	12/31 Bal.	24,000	

Salaries expense

1/1 Bal.	0	
d.	41,000	
12/31 Bal.	41,000	

Account Title	Debits	Credits
Cash	45,800	
Accounts receivable	17,700	
Allowance for uncollectible accounts		500
Equipment	35,000	
Accumulated depreciation		6,000
Salaries payable		- 0 -
Common stock		50,000
Retained earnings		7,000
Service revenue		100,000
Salaries expense	41,000	
Miscellaneous expenses	24,000	
Totals	<u>163,500</u>	<u>163,500</u>

Salaries expense Salaries payable	1,000	1,000
Depreciation expense Accumulated depreciation	2,000	2,000
Bad debt expense Allowance for uncollectible accounts (\$1,500 - 500)	1,000	1,000

1/1 Bal.

12/31 Bal.

a.

b.

c.

BALANCE SHEET ACCOUNTS Cash **Accounts receivable** 30,000 1/1 Bal. 15,000 70,000 50,000 d. a. 30,000 27,300 b. 24,000 27,300 e. 15,000 f. 10,000 2,500 g. 45,800 **12/31 Bal.** 17,700 Equipment Allow. for uncollectible accounts

1/1 Bal.	20,000	500	1/1 Bal.
f.	15,000	1,000	Adjusting
12/31 Bal.	35,000	1,500	12/31 Bal.

Accumulated depreciation

6,000 1/1 Bal. 2,000 Adjusting 8,000 12/31 Bal.

Common stock

Salaries payable

	9,000	1/1 Bal.
9,000	1,000	Adjusting
	1,000	12/31 Bal.

Retained earnings

40,000 10,000	1/1 Bal. c.	g.	2,500	9,500	1/1 Bal.
 50,000	12/31 Bal.			7,000	12/31 Bal.

d.

INCOME STATEMENT ACCOUNTS

Service revenue			Miscellaneous expenses			
		0 100,000	1/1 Bal. a.	1/1 Bal. e. 12/31 Bal.	0 24,000 24,000	
D	epreciati	ion expen			Bad debt e	expense
1/1 Bal. Adjusting	0 2,000			 1/1 Bal. Adjusting	0 5 1,000	
12/31 Bal.	2,000			12/31 Bal.	1,000	
	Salaries	s expense				
1/1 Bal. d. Adjusting	0 41,000 1,000					

42,000

12/31 Bal.

Requirement 6

Account Title	Debits	Credits
Cash	45,800	
Accounts receivable	17,700	
Allowance for uncollectible accounts		1,500
Equipment	35,000	
Accumulated depreciation		8,000
Salaries payable		1,000
Common stock		50,000
Retained earnings		7,000
Service revenue		100,000
Salaries expense	42,000	
Miscellaneous expenses	24,000	
Depreciation expense	2,000	
Bad debt expense	1,000	
Totals	<u>167,500</u>	<u>167,500</u>
	<u>107,500</u>	<u>107,500</u>

KARLIN COMPANY Income Statement For the Year Ended December		
Service revenue		\$100,000
Operating expenses:		
Salaries	\$42,000	
Miscellaneous	24,000	
Depreciation	2,000	
Bad debt	1,000	
Total operating expenses		69,000
Net income		<u>\$ 31,000</u>

KARLIN COMPANY Balance Sheet At December 31, 2009		
Assets		
Current assets:		
Cash		\$45,800
Accounts receivable	\$17,700	16.000
Less: Allowance for uncollectible accounts Total current assets	<u>(1,500</u>)	<u>16,200</u> 62,000
		02,000
Property and equipment:		
Equipment	35,000	
Less: Accumulated depreciation	(8,000)	27,000
Total assets		<u>\$89,000</u>
Liabilities and Shareholders'	Equity	
Current liabilities:		
Salaries payable		\$ 1,000
Total current liabilities		1,000
Champhaldam' a quiteu		
Shareholders' equity: Common stock	\$50,000	
Retained earnings	\$30,000 38,000*	
Total shareholders' equity		88,000
Total liabilities and shareholders' equity		\$89,000

*Beginning balance of \$9,500 plus net income of \$31,000 less dividends of \$2,500.

Service revenue	100,000	100.000
Income summary		100,000
Income summary	69,000	
Salaries expense		42,000
Miscellaneous expenses		24,000
Depreciation expense		2,000
Bad debt expense		1,000
Income summary	31,000	
Retained earnings		31.000

oblem 2-6	•	· ·	ANCE SHI			receivabl	
		asii		P			
1/1 Bal.	30,000			1/1 Bal.	15,000		
a.	70,000	50,000	d.	a.	30,000	27,300	b.
b.	27,300	24,000	e.				
с.	10,000	15,000	f.				
		2,500	g.				
12/31 Bal.	45,800			12/31 Bal.	17,700		
	Equi	pment		Allow.	for uncol	lectible a	ccounts
1/1 Bal.	20,000					500	1/1 Bal.
f.	15,000					1,000	Adjusting
12/31 Bal.	35,000					1,500	12/31 Bal.
Acc	cumulated	l deprecia	ation		Salaries	payable	
		6,000	1/1 Bal.			9,000	 1/1 Bal
		2,000	Adjusting	d.	9,000	1,000	Adjusting
		8,000	12/31 Bal.			1,000	12/31 Ba
	Common stock			Retained	earnings	5	
		40,000	1/1 Bal.			9,500	1/1 Bal
		10,000	с.	g.	2,500		
						31,000	Closing
		50,000	12/31 Bal.			38,000	12/31 Ba

ŀ

Miscellaneous expenses Service revenue 0 1/1 Bal. 1/1 Bal. 0 100,000 a. 24,000 e. Closing 100,000 24,000 Closing 0 12/31 Bal. 12/31 Bal. 0 **Depreciation expense Bad debt expense** 1/1 Bal. 0 1/1 Bal. 0 Adjusting 2,000 Adjusting 1,000 2,000 Closing 1,000 Closing 0 0 12/31 Bal. 12/31 Bal. **Salaries expense Income summary** 1/1 Bal. 0 Closing 100,000 d. 41,000 Closing 69,000 Adjusting 1,000 42,000 Closing 31,000 Closing 12/31 Bal. 0 0 12/31 Bal.

INCOME STATEMENT ACCOUNTS

Problem 2-6 (concluded)

Account Title	Debits	Credits
Cash	45,800	
Accounts receivable	17,700	
Allowance for uncollectible accounts		1,500
Equipment	35,000	
Accumulated depreciation		8,000
Salaries payable		1,000
Common stock		50,000
Retained earnings		<u>38,000</u>
Totals	<u>98,500</u>	<u>98,500</u>

Problem 2-7

Requirement 1

600	
	600
6,000	
	6,000
2,000	
	2,000
1,500	
	1,500
600	
	600
1,100	
	1,100
	6,000 2,000 1,500 600

Requirement 2

Income overstated (understated)

Adjustments to revenues:

Understatement of interest revenue	\$ (600)
Understatement of rent revenue	(2,000)

Adjustments to expenses:

Overstatement of insurance expense	(1,500)
Understatement of depreciation expense	6,000
Understatement of interest expense	600
Understatement of supplies expense	1,100
Overstatement of net income	<u>\$3,600</u>

1. Depreciation expense (\$75,000 ÷ 8 years)	9,375	
Accumulated depreciation		9,375
2. Wage expense (\$4,500 - 3,000)	1,500	
Wages payable		1,500
3. Bad debt expense		
Allowance for uncollectible accounts		550
[(\$32,500 x 2%) - \$100]		
4. Interest expense (\$30,000 x 10% x ⁴ /12)	1,000	
Interest payable		1,000
5. Supplies	500	
Supplies expense		500
6. Prepaid rent	1,000	
Rent expense		1,000

Requirement 1

a. Sales revenue

Accounts receivable					
11/30 Balance	10,000				
Sales revenue	?	80,000	Cash collections		
12/31 Balance	3,000				

Sales revenue during December = 3,000 + 80,000 - 10,000 = 73,000

b. Cost of goods sold

Accounts payable				
		12,0	000	11/30 Balance
Cash paid	60,000	?	Pu	rchases
		15,0	000	12/31 Balance

Purchases during December = \$15,000 + 60,000 - 12,000 = \$63,000

	Inve	ntory	1
11/30 Balance	7,000		
Purchases	63,000		
		?	Cost of goods sold
12/31 Balance	6,000		

Cost of goods sold during December = \$7,000 + 63,000 - 6,000 = \$64,000

Problem 2-9 (concluded)

c. Insurance expense

Prepaid insurance			
11/30 Balance	5,000		
Cash payment	5,000		
		? Insurance expense	
12/31 Balance	7,500		

Insurance expense during December = \$5,000 + 5,000 - 7,500 = \$2,500

d. Wage expense

Wages payable					
Cash	payments	10,000	5,(000	11/30 Balance
Cash	payments	10,000	?	Wa	age expense
-			3,0	000	12/31 Balance

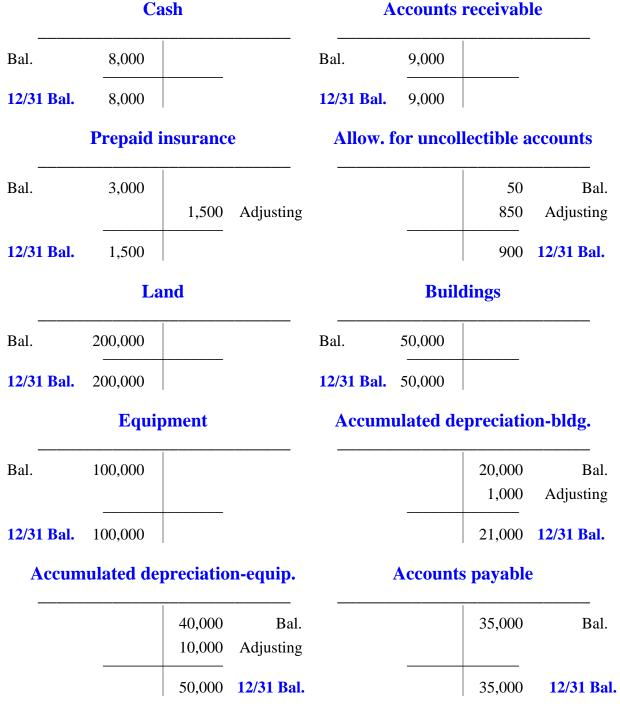
Wage expense during December = 3,000 + 10,000 - 5,000 =

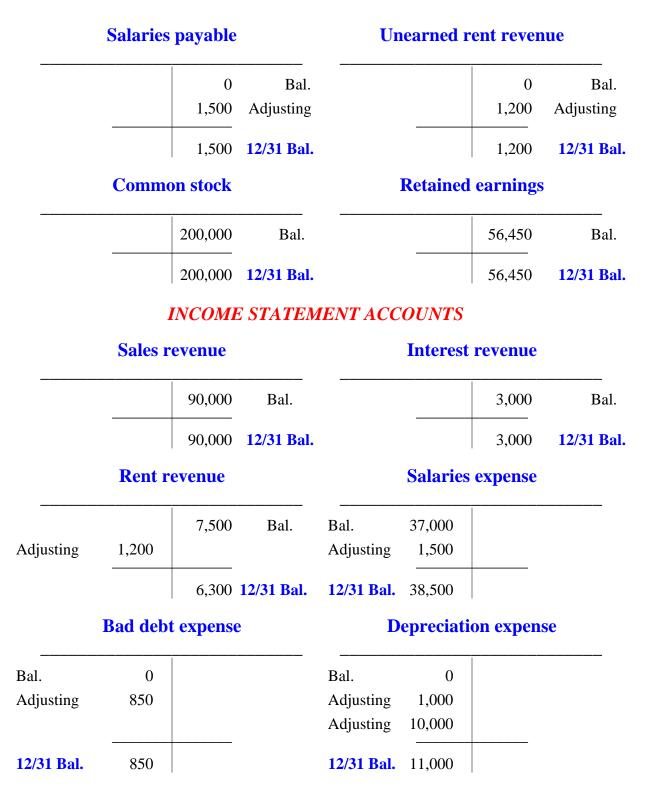
Accounts receivable Sales revenue	73,000	73,000
Cost of goods sold Inventory	64,000	64,000

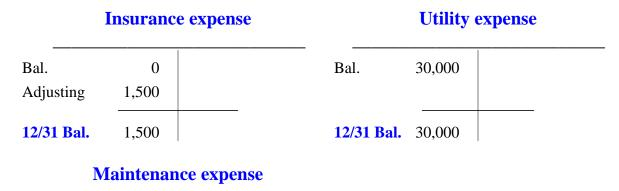
Requirements 1 and 2

a. Depreciation expense (\$50,000 ÷ 50 years)	1,000	
Accumulated depreciation - buildings		1,000
b. Depreciation expense (\$100,000 x 10%)	10,000	
Accumulated depreciation - equipment		10,000
c. Insurance expense.	1,500	
Prepaid insurance		1,500
d. Bad debt expense	850	
Allowance for uncollectible accounts		850
[(\$9,000 x 10%) - \$50]		
e. Salaries expense	1,500	
Salaries payable		1,500
f. Rent revenue	1,200	
Unearned rent revenue		1,200

BALANCE SHEET ACCOUNTS







Bal.	15,000	
12/31 Bal.	15,000	

Account Title	Debits	Credits
Cash	8,000	
Accounts receivable	9,000	
Allowance for uncollectible accounts		900
Prepaid insurance	1,500	
Land	200,000	
Buildings	50,000	
Accumulated depreciation-buildings		21,000
Equipment	100,000	
Accumulated depreciation-equipment		50,000
Accounts payable		35,000
Salaries payable		1,500
Unearned rent revenue		1,200
Common stock		200,000
Retained earnings		56,450
Sales revenue		90,000
Interest revenue		3,000
Rent revenue		6,300
Salaries expense	38,500	
Bad debt expense	850	
Depreciation expense	11,000	
Insurance expense	1,500	
Utility expense	30,000	
Maintenance expense	15,000	
Totals	<u>465,350</u>	<u>465,350</u>

December 31, 2009 Sales revenue	90,000	
Interest revenue	3,000	
Rent revenue	6,300	
Income summary	2	99,300
Income summary	96,850	
Salaries expense		38,500
Bad debt expense		850
Depreciation expense		11,000
Insurance expense		1,500
Utility expense		30,000
Maintenance expense		15,000
Income summary (\$99,300 - 96,850)	2,450	
Retained earnings		2,450

Problem 2-10 (concluded)

Account Title	Debits	Credits
Cash	8,000	
Accounts receivable	9,000	
Allowance for uncollectible accounts		900
Prepaid insurance	1,500	
Land	200,000	
Buildings	50,000	
Accumulated depreciation-buildings		21,000
Equipment	100,000	
Accumulated depreciation-equipment		50,000
Accounts payable		35,000
Salaries payable		1,500
Unearned rent revenue		1,200
Common stock		200,000
Retained earnings		58,900
Totals	<u>368,500</u>	<u>368,500</u>

Computations:

Sales revenue

Sales revenue during 2009 = \$320,000 + 22,000 = \$342,000

Cost of goods sold

		Accounts	payable	
			0	1/1 Balance
Cash	n paid	220,000		
			?	Purchases
_				
			30,000	12/31 Balance

Purchases during 2009 = \$220,000 + 30,000 = \$250,000

	Inver	ntory	
1/1 Balance	0		
Purchases	250,000		
		?	Cost of goods sold
			C
12/31 Balanc	e 50,000		

Cost of goods sold during 2009 = \$250,000 - 50,000 = **\$200,000**

Rent expense and prepaid rent

Prepaid rent	=	$3,000 \text{ x} \ ^{2}/_{3} =$	\$2,000
Rent expense during 2009	=	\$14,000 - 2,000 =	\$12,000

Depreciation expense

Depreciation during $2009 = $30,000 \times 10\% = $3,000$

Interest expense

Interest accrued during $2009 = $40,000 \times 12\% \times 9/12 = $3,600$

Salaries expense

Cash paid plus accrued salaries = 80,000 + 5,000 = 85,000

McGUIRE CORPORATION

Income Statement For the Year Ended December 31, 2009

	\$342,000 <u>200,000</u> 142,000
85,000	
12,000	
3,000	
3,000	
10,000	
	113,000
	29,000
	3,600
	<u>\$ 25,400</u>
	12,000 3,000 3,000

Problem 2-11 (concluded)

McGUIRE CORPORAT	FION	
Balance Sheet		
At December 31, 200	9	
Assets		
Current assets:		
Cash		\$ 56,000 (1)
Accounts receivable	\$22,000	\$ 50,000
Less: Allowance for uncollectible accounts	(<u>3,000</u>)	19,000
Prepaid rent	(3,000)	2,000
Inventory		50,000
Total current assets		127,000
		127,000
Equipment	30,000	
Less: Accumulated depreciation	(3,000)	27,000
Total assets		<u>\$154,000</u>
Liabilities and Shareholders	s' Equity	
Current liabilities:		¢ 20.000
Accounts payable		\$ 30,000
Salaries payable		5,000 40,000
Note payable Interest payable		3,600
Total current liabilities		78,600
		70,000
Shareholders' equity:		
Common stock	\$50,000	
Retained earnings	25,400	
Total shareholders' equity		75,400
Total liabilities and shareholders' equity		<u>\$154,000</u>

(1) \$410,000 - 354,000 = \$56,000

Requirement 1

Computations:

Sales revenue:	¢ < 75 000
Cash collected from customers	\$675,000
Add: Increase in accounts receivable	30,000
Sales revenue	<u>\$705,000</u>
Interest revenue:	
Cash received	\$4,000
Add: Amount accrued at the end of	
2009 (\$50,000 x .08 x 9/12)	3,000 (c)
Deduct: Amount accrued at the end of 2008	<u>(3,000</u>)
Interest revenue	<u>\$4,000</u>
Cost of goods sold:	
Cash paid for merchandise	\$390,000
Add: Increase in accounts payable	12,000
Purchases during 2009	402,000
Add: Decrease in inventory	18,000
Cost of goods sold	\$420,000
Insurance expense:	
Cash paid	\$6,000
Add: Prepaid insurance expired during 2009	2,500
Deduct: Prepaid insurance on 12/31/09	,
$($6,000 \text{ x} \frac{1}{4}/12)$	<u>(2,000)</u> (a)
Insurance expense	<u>\$6,500</u>
Salaries expense:	
Cash paid	\$210,000
Add: Increase in salaries payable	4,000
Salaries expense	<u>\$214,000</u>
Suluites expense	$\psi 217,000$

Interest expense:	
Amount accrued at the end of 2009	
(\$100,000 x .06 x 2/12)	<u>\$1,000</u> (d)
Rent expense:	
Amount paid	\$24,000
Add: Prepaid rent on 12/31/08 expired	
during 2009	11,000
Deduct: Prepaid rent on 12/3109 (\$24,000 x 6/12)	<u>(12,000</u>) (b)
Rent expense	<u>\$23,000</u>
Depreciation expense: Increase in accumulated depreciation	<u>\$10,000</u>

Zambrano Wholesale Corporation					
Income statement					
For the Year Ended December 31, 2009					

Sales revenue		\$705,000
Cost of goods sold		420,000
Gross profit		285,000
Operating expenses:		
Insurance	\$ 6,500	
Salaries	214,000	
Rent	23,000	
Depreciation	10,000	
Total operating expenses		253,500
Operating income		31,500
Other income (expense):		
Interest revenue	4,000	
Interest expense	<u>(1,000</u>)	3,000
Net income		<u>\$34,500</u>

Problem 2-12 (concluded)

a. Prepaid insurance	\$ 2,000
b. Prepaid rent	12,000
c. Interest receivable	3,000
d. Interest payable	1,000

Account Title	Unadjusted Tr	ial Balance	Adjusting	g Entries	Adjusted Trial Balance		Income Statement		Balance Sheet	
	Dr.	Cr.	Dr.	Cr.	Dr.	Cr.	Dr.	Cr.	Dr.	Cr.
Cash	23,300				23,300				23,300	
Accounts receivable	32,500				32,500				32,500	
Allowance for										
uncollectible accounts		100		(3) 550		650				650
Supplies	0		(5) 500		500				500	
Prepaid rent	0		(6) 1,000		1,000				1,000	
Inventory	65,000				65,000				65,000	
Equipment	75,000				75,000				75,000	
Accumulated depreciation-										
equipment		10,000		(1) 9,375		19,375				19,375
Accounts payable		26,000				26,000				26,000
Wages payable		3,000		(2) 1,500		4,500				4,500
Note payable		30,000				30,000				30,000
Interest payable		0		(4) 1,000		1,000				1,000
Common stock		80,000				80,000				80,000
Retained earnings		16,050				16,050				16,050
Sales revenue		180,000				180,000		180,000		
Cost of goods sold	95,000				95,000		95,000			
Interest expense	0		(4) 1,000		1,000		1,000			
Wage expense	32,350		(2) 1,500		33,850		33,850			
Rent expense	14,000			(6) 1,000	13,000		13,000			
Supplies expense	2,000			(5) 500	1,500		1,500			
Utility expense	6,000				6,000		6,000			
Bad debt expense	0		(3) 550		550		550			
Depreciation expense	0		(1) 9,375		9,375		9,375			
Net Income							19,725			19,725
Totals	345,150	345,150	13,925	13,925	357,575	357,575	180,000	180,000	197,300	197,300

г

EXCALIBUR CORPORA	TION	
Income Statement	21 2000	
For the Year Ended December	31, 2009	
Sales revenue		\$180,000
Cost of goods sold		95,000
Gross profit		85,000
		,
Operating expenses:		
Wages	33,850	
Rent	13,000	
Supplies	1,500	
Utility	6,000	
Bad debt	550	
Depreciation	9,375	
Total operating expenses		64,275
Operating income		20,725
Other expense:		
Interest		1,000
Net income		\$ 19,725

EXCALIBUR CORPORATION

Statement of Shareholders' Equity For the Year Ended December 31, 2009

Balance at January 1, 2009	Common Stock \$80,000	Retained Earnings \$22,050	Total Shareholders' Equity \$102,050
Issue of common stock Net income for 2009 Less: Dividends Balance at December 31, 2009	- 0 - <u>\$80,000</u>	19,725 <u>(6,000)</u> <u>\$35,775</u>	- 0 - 19,725 <u>(6,000)</u> <u>\$115,775</u>

EXCALIBUR CORPORATION Balance Sheet At December 31, 2009								
Assets								
Current assets: Cash Accounts receivable Accounts receivable Less: Allowance for uncollectible accounts(650) Supplies Prepaid rent Inventory Total current assets	23,300 31,850 500 1,000 <u>$65,000$</u> 121,650							
Equipment75,000Less: Accumulated depreciation(19,375)Total assets(19,11)	<u> 55,625</u> <u>\$177,275</u>							
Liabilities and Shareholders' Equity								
Current liabilities: Accounts payable Wages payable Note payable Interest payable Total current liabilities	\$ 26,000 4,500 30,000 <u>1,000</u> 61,500							
Shareholders' equity: Common stock\$80,000 35,775Retained earnings35,775Total shareholders' equity35,775Total liabilities and shareholders' equity	<u>115,775</u> <u>\$177,275</u>							

Problem 2-13 (concluded)

Sales revenue	180,000	
Income summary		180,000
Income summary	160,275	
Cost of goods sold		95,000
Interest expense		1,000
Wage expense		33,850
Rent expense		13,000
Supplies expense		1,500
Utility expense		6,000
Bad debt expense		550
Depreciation expense		9,375
Income summary (\$180,000 - 160,275)	19,725	
Retained earnings	-	19,725

CASES

Judgment Case 2-1

Requirement 1

Cash basis accounting produces a measure of performance called net operating cash flow. This measure is the difference between cash receipts and cash disbursements during a reporting period from transactions related to providing goods and services to customers. On the other hand, the accrual accounting model measures an entity's accomplishments (revenues) and resource sacrifices (expenses) during the period, regardless of when cash is received or paid.

Requirement 2

In most cases, the accrual accounting model provides a better measure of performance because it attempts to measure the accomplishments and sacrifices that occurred during the year, which may not correspond to cash inflows and outflows.

Requirement 3

Adjusting entries, for the most part, are conversions from cash to accrual. Prepayments and accruals occur when cash flow precedes or follows expense or revenue recognition.

Judgment Case 2-2

Requirement 1

Cash-basis net income	\$26,000
Add: 1. Unexpired (prepaid insurance) \$12,000 x 8/12	8,000
2. Increase in accounts receivable (\$6,500- 5,000)	1,500
5. Increase in inventories (\$35,000 – 32,000)	3,000
Deduct: 3. Increase in wages payable (\$8,200 – 7,200)	(1,000)
4. Increase in utilities payable (\$1,200 – 900)	(300)
6. Increase in amount owed to suppliers	(4,000)
Accrual basis net income	<u>\$33,200</u>

Requirement 2

Assets would be higher by \$12,500 (\$8,000 + 1,500 + 3,000) and liabilities would also be higher by \$5,300 (\$1,000 + 300 + 4,000). The difference, \$7,200, is the difference between cash and accrual income. Therefore, equity would be higher by \$7,200.

Communication Case 2-3

Requirement 1

Prepayments occur when the cash flow *precedes* either expense or revenue recognition. Accruals occur when the cash flow comes *after* either expense or revenue recognition.

Requirement 2

The appropriate adjusting entry for a prepaid expense is a debit to expense and a credit to the prepaid asset. For unearned revenue, the appropriate adjusting entry is a debit to the unearned revenue liability account and a credit to revenue. Failure to record an adjusting entry for a prepaid expense will cause assets and shareholders' equity to be overstated. Failure to record an adjusting entry for unearned revenue will cause liabilities to be overstated and shareholders' equity to be understated.

Requirement 3

The required adjusting entry for accrued liabilities is a debit to expense and a credit to a liability. For accrued receivables, the appropriate adjusting entry is a debit to a receivable and a credit to revenue. Failure to record an adjusting entry for an accrued liability will cause liabilities to be understated and shareholders' equity to be overstated. Failure to record an adjusting entry for accrued receivables will cause assets and shareholders' equity to be understated.