

SOLUTIONS MANUAL



SOLUTIONS MANUAL




Answers to Review Questions

Advanced Visual Basic 2010, 5th Edition, by Kip Irvine and Tony Gaddis

Copyright © 2012, 2007 Pearson Education, Inc., publishing as Addison-Wesley. All rights reserved. If you have questions or corrections relating to this document, please send them to: irvinek@cs.fiu.edu.

Last update: March 4, 2011



Chapter 1: Classes

True or False

- 1. False
- 2. True
- False
- 4. False
- 5. False
- 6. True
- 7. False
- 8. False
- 9. True
- 10. True
- 11. False

Short Answer

- 1. No, you can write: If isFullTime Then . . .
- 2. Presentation tier
- 3. As class methods
- 4. Middle (business logic) tier
- 5. At runtime, when multiple instances of the class exist, no more than a single copy of a shared variable exists. In contrast, each instance of the class will contain its own copy of a non-shared variable.
- 6. Shared property:

class Window

Public Shared Property Color as String

7. Declaring the MyMethod method:

Sub MyMethod(ByRef str As String)

- 8. Information hiding (encapsulation)
- 9. Create public properties that get and set the variable's value.

10. Constructor with optional parameters:

```
Class Hero
  Public Sub New(Optional ByVal pStrength As Integer = 0,
          Optional ByVal pIntelligence As Integer = 0)
        Strength = pStrength
        Intelligence = pIntelligence
End Sub
```

- 11. The Set section is omitted.
- 12. The Clone method.
- 13. Right-click the project name in the Solution Explorer window, select Add, and select Class.
- 14. Variable declaration:

```
Private Shared smDefaultColor As String
```

- 15. Parameterized constructor
- 16. Opening a text file for input:

```
Dim reader As StreamReader = OpenText("myfile.dat")
```

17. Read from StreamReader

```
Dim line As String = reader.ReadLine()
```

18. EndOfStream property

What Do You Think?

1. You must use a subscript when inserting the items in the target array. But you can use a For Each loop to access the source array:

```
Dim index As Integer = 0
Dim target(Names.Length-1) As String
For Each nam As String in Source
   target(j) = nam
   j += 1
Next
```

- 2. Because the Clone method returns an array of type Object, which cannot be directly assigned to a specific array type.
- 3. When the different instances of the class need to access a shared value. The default background color for windows is a good example.
- 4. Because the middle tier might be accessed by Web applications, Windows forms applications, or other specialized application types.
- 5. Because the parameter names hide the class-level variables, a technique called *masking*.
- 6. Because it might not be appropriate to create an instance of the class without assigning it custom values (such as ID number).
- 7. It stores a message string in the LastError property and returns a value of False. It might be better to throw an exception, which forces the calling method to acknowledge the error.

Algorithm Workbench

1. Property

```
Public Property BirthDate() As DateTime
   Get
     return mBirthDate
   End Get
   Set(value As DataType)
     If value >= #1/1/1900# AndAlso value < Today Then
        mBirthDate = value
     End If
   End Set
End Property</pre>
```

2. Investment class constructor

```
Public Sub New(ByVal IdP as String, Optional ByVal amountP As
   Double = 0.0, Optional ByVal tickerP As String = "")
   Id = Idp
   Amount = amountP
   Ticker = tickerP
End Sub

Enum WindowColor
   red
   blue
   green
   yellow
   lightblue
End Enum
```

3. A method with no return value works best for this:

```
Public Sub SetColor( ByVal input WindowColor )
    lblWindowColor.ForeColor = input
End Function
```

4. Splitting a string:

```
scores = inputLine.Split("\"c);
```

Chapter 2: Classes

True or False

- 1. True
- 2. True
- 3. False
- 4. True
- 5. False
- 6. True
- 7. True
- 8. False

- 9. False
- 10. True
- 11. False
- 12. False
- 13. False
- 14. True
- 15. False
- 16. True
- 17. False (see Question 3)
- 18. True
- 19. True
- 20. True

Short Answer

- 1. Unhandled, or uncaught exception
- 2. ApplicationException
- 3. FormatException
- 4. StackTrace
- 5. TabControl
- 6. SetError
- 7. IsLetter
- 8. ToUpper
- 9. TextChanged
- 10. KeyPress
- 11. StatusStrip
- 12. ErrorProvider
- 13. ArgumentOutOfRangeException
- 14. CheckedIndices
- 15. SelectionMode
- 16. ToString
- 17. DateTimePicker control
- 18. AddDays
- 19. ToolStripButton, ToolStripSplitButton, and ToolStripDropDownButton.
- 20. DisplayStyle
- 21. SplitContainer control
- 22. Navigate

What Do You Think?

- 1. They may wish to enter the field values in a non-sequential order. Having the fields validated one at a time would prevent them from leaving some fields blank with the intention of filling them in later (before saving the form).
- 2. I prefer applications that prevent me from making mistakes. Telling users about their errors makes them feel incompetent.
- 3. It can be caught, to permit the user to be notified in a friendly and informative way. This is not always possible, because the underlying runtime system may be corrupted.
- 4. It can hold a statement that closes the file.
- 5. Quote from the chapter summary: A software wizard is an application that leads the user through a series of predescribed steps. In each step, the user may be given choices that influence subsequent steps.

Algorithm Workbench

1. Sprinkler wizard

At what time should the watering begin?

Duration of watering period?

Which zones are affected by this timer?

Repeat this timer daily (y/n)?

Create additional timers (y/n)?

2. Checking the txtZip TextBox:

```
e.Cancel = False
If txtZip.Text.Length = 5 Then
   For ch As Char in txtZip.Text.ToCharArray
        If Not Char.IsDigit(ch)
            e.Cancel = True
        End If
   Next
Else
   e.Cancel = True
End If
```

3. Passing an error message:

```
If Not txtName.Contains(" ") Then
    errProvider.SetError(txtName, "txtName must contain two words")
End If
```

4. TimeSpan object -- hours, minutes, seconds:

```
Dim ts As New Timespan(3,10,0)
```

5. DateTime example:

```
Dim dt As DateTime = Now
dt = dt.Add(New Timespan(3,10,0))
```